Abbreviated Mindfulness Intervention for Job Satisfaction, Quality of Life, and Compassion in Primary Care Clinicians: A Pilot Study

Luke Fortney, MD¹
Charlene Luchterhand, MSSW²
Larissa Zakletskaia, MA²
Aleksandra Zgierska, MD, PhD²
David Rakel, MD²

¹Meriter Medical Group, Madison, Wisconsin

²Department of Family Medicine, School of Medicine and Public Health, University of Wisconsin-Madison, Madison, Wisconsin

ABSTRACT

PURPOSE Burnout, attrition, and low work satisfaction of primary care physicians are growing concerns and can have a negative influence on health care. Interventions for clinicians that improve work-life balance are few and poorly understood. We undertook this study as a first step in investigating whether an abbreviated mindfulness intervention could increase job satisfaction, quality of life, and compassion among primary care clinicians.

METHODS A total of 30 primary care clinicians participated in an abbreviated mindfulness course. We used a single-sample, pre-post design. At 4 points in time (baseline, and 1 day, 8 weeks, and 9 months postintervention), participants completed a set of online measures assessing burnout, anxiety, stress, resilience, and compassion. We used a linear mixed-effects model analysis to assess changes in outcome measures.

RESULTS Participants had improvements compared with baseline at all 3 follow-up time points. At 9 months postintervention, they had significantly better scores (1) on all Maslach Burnout Inventory burnout subscales—Emotional Exhaustion (P = .009), Depersonalization (P = .005), and Personal Accomplishment (P < .001); (2) on the Depression (P = .001), Anxiety (P = .006), and Stress (P = .002) subscales of the Depression Anxiety Stress Scales-21; and (3) for perceived stress (P = .002) assessed with the Perceived Stress Scale. There were no significant changes on the 14-item Resilience Scale and the Santa Clara Brief Compassion Scale.

CONCLUSIONS In this uncontrolled pilot study, participating in an abbreviated mindfulness training course adapted for primary care clinicians was associated with reductions in indicators of job burnout, depression, anxiety, and stress. Modified mindfulness training may be a time-efficient tool to help support clinician health and well-being, which may have implications for patient care.

Ann Fam Med 2013;412-420. doi:10.1370/afm.1511.

INTRODUCTION

Physician burnout is a pervasive health care problem characterized by a loss of emotional, mental, and physical energy due to continued job-related stress. Burnout is more common among physicians than among other professionals, with specialties on the front lines such as primary care being at greatest risk.¹ Up to 60% of physicians report having experienced burnout at some point in their careers,² with as many as 30% to 40% experiencing burnout at any given time.³ Considerable evidence suggests that burnout negatively affects patient care,⁴ which poses new challenges with implementation of the Patient Protection and Affordable Care Act. Providing insurance to 32 million previously uninsured citizens will increase demand for primary care services.⁵ An expanding older adult population, insufficient supply of primary care physicians, low medical student interest in primary care, lower primary care reimbursement, and increasing workload will add further strain to these professionals. ⁶⁻⁹ This sit-

Conflicts of interest: authors report none.

CORRESPONDING AUTHOR

Luke Fortney, MD Meriter McKee Clinic 3102 Meriter Way Madison, WI 53719 Ifortney@meriter.com uation is compounded by physicians' tendency to give suboptimal attention to self-wellness³ and the possibility that they may become alienated or depersonalized in an increasingly bureaucratized health care system.^{9,10}

Mindfulness is a form of mental training that enables one to attend to aspects of experience in a nonjudgmental, nonreactive way, which in turn helps cultivate clear thinking, equanimity, compassion, and open-heartedness. The goal is to maintain open awareness in one's experience in a way that generates a greater sense of emotional balance and well-being. Through mindfulness practice, unhelpful habitual thoughts and behaviors can be recognized, allowing for new and creative ways of responding.

A previous study demonstrated that mindfulness education over 12 months is helpful in addressing burnout by improving mood and emotional stability among primary care physicians. 12 Other studies demonstrate that an 8-week mindfulness class can also improve mood and emotional exhaustion (a component of burnout) for hospital administrative and direct patient care staff¹³ and decrease perceived stress in health care professionals.14 The authors of the latter study, which had a high dropout rate in the intervention group, suggested participants' lack of time was a major concern.14 It is unknown whether an adapted mindfulness training period that lessens the time burden for clinicians would produce similar positive results. Addressing this barrier is particularly important given the high work demands and time constraints of primary care medicine.8

We undertook this study as a first step in investigating whether an abbreviated mindfulness intervention could increase job satisfaction, quality of life, and compassion in primary care clinicians. We were well positioned to address this question given our association with staff from the University of Wisconsin (UW) Health Mindfulness Program, which has a 20-year history of facilitating mindfulness-based stress reduction (MBSR) classes, and our location within a medical school with large primary care residency programs, which aided our recruitment efforts.

METHODS

Study Participants

We recruited 30 primary care clinicians from the UW-Madison departments of family medicine, internal medicine, and pediatrics. Recruitment methods included e-mail invitations, flyers, visits to departmental meetings and clinics, and word of mouth. Inclusion criteria were (1) employment as a primary care medical doctor or doctor of osteopathy, nurse practitioner, or physician assistant; (2) working at least 50% time

in direct patient care; (3) availability to attend all or most intervention sessions; (4) willingness to do 10 to 20 minutes of mindfulness-related activity daily, and (5) agreement to complete a 15- to 30-minute online survey 4 times. The study coordinator conducted telephone screening interviews with clinicians expressing interest in the project. Those eligible were enrolled on the return of a signed consent form.

The UW-Madison Health Sciences Institutional Review Board approved this study.

Intervention

All study participants received the intervention—an abbreviated version of the 8-week MBSR program developed by Jon Kabat-Zinn at the University of Massachusetts Medical Center that is taught regularly by the UW Health Mindfulness Program. MBSR is a well-researched and clinically useful program widely recognized as a healthy way to manage symptoms of stress.11 Of the various meditation styles, mindfulness is particularly suitable for physician burnout because it is nonreligious yet addresses meaning and purpose, has secular and academic appeal, and has a solid scientific foundation. We focused on creating a mindfulness course that was efficient but sufficient in teaching the basic practices of mindfulness meditation. We encouraged participants to view clinical work as an opportunity to practice mindfulness.15

Table 1 presents a comparison between the study's modified MBSR training and the longer, typical MBSR course. The study's intervention was conducted in 2 groups of 15 participants each, led by UW mindfulness instructors who have completed professional training through the University of Massachusetts Center for Mindfulness and other advanced teacher training. UW Integrative Medicine faculty facilitated the final follow-up sessions. The first evening session was held 10 days after the end of the mindfulness training, and the second session was held 2 to 3 weeks after the first evening session. Activities included guided sitting and walking mindfulness practices. Participants were encouraged to report their experiences in a shared group setting, including examples of "practice in your practice,"15 an adaptive mindfulness approach, that reflected working with patients using mindful attitudes.

We created a Web site for this study¹⁵ that assisted clinicians in bringing their mindfulness practice into the examination room, where the patient becomes the centering focus. The goal was to help the clinician be more present with patients using the practice in your practice approach. The Web site provides instruction to pause, be fully present with the patient, and then proceed with recommendations, questions, and advice that mindfully address the patient's needs.

Table 1. Comparison of Modified MBSR Training With Typical MBSR Course				
Feature	Modified MBSR Training	Typical MBSR Course		
Length	18 hours	29-33 hours		
Training schedule	Friday evening: 3 hours	Introduction: 2.5 hours		
	Saturday: 7 hours	Eight weekly sessions lasting 2.5-3 hours each		
	Sunday: 4 hours	Day of mindfulness lasting 6.5 hours		
	Follow-up sessions: two 2-hour evening sessions			
Content	Training in mindfulness practices (sitting, movement, speaking, listening, and compassion for self and others) and their application to practicing medicine and everyday life	Training in mindfulness practices (sitting, movement speaking, listening, and compassion for self and others) and their application to everyday life		
Length of encouraged mindfulness practice	10-20 minutes daily	≥45 minutes daily		
Participants	Primary care clinicians working ≥50% time in direct care of patients	General public (may include clinicians)		
Class size	15	8-17		
Instructors	Instructors from the UW-Health Mindfulness Program	Instructors from the UW-Health Mindfulness		
	MD Family/Integrative Medicine faculty physicians	Program		
Resources provided	Audio CDs for practice (Fourteen Essential Practices by S. Salzburg)	Audio CDs for practice (Guided Mindfulness Meditation, Series 1 and 2) and Full Catastrophe		
	Mindfulness Web site designed specifically for this study (www.fammed.wisc.edu/mindfulness)	Living: Using the Wisdom of Your Body and Mind to Face Stress, Pain, and Illness by J. Kabat-Zinn, PhD		
Cost to participants	None	\$475 at time of study with scholarships or partial		

CD = compact disc; MD = medical doctor; MBSR = mindfulness-based-stress-reduction; UW = University of Wisconsin.

Survey Procedures

We conducted 4 surveys using Qualtrics, a secure Webbased survey system, via links within e-mail messages. Completed survey questionnaires were saved to the Qualtrics Web site anonymously. Asking 3 innocuous questions on each resulted in responses unique to each participant. This approach allowed us to identify the 4 questionnaires answered by the same respondent without revealing identity. We sent the link for survey 1 (baseline) after each participant signed the consent form, but no more than 2 weeks before the training started. We e-mailed links for survey 2 the day after the last mindfulness training session, for survey 3 at 8 weeks after the last session, and for survey 4 at 9 months postintervention. We sent up to 2 reminder e-mails for each survey.

Outcome Measures

Each survey questionnaire had 5 validated measures: the Maslach Burnout Inventory (MBI); the Depression Anxiety Stress Scales-21 (DASS-21); the Perceived Stress Scale (PSS); the 14-item Resilience Scale (RS-14); and the Santa Clara Brief Compassion Scale (SCBC).

Job Satisfaction

The MBI, used to investigate job satisfaction, consists of 22 questions that assess 3 aspects of professional burn-out syndrome: emotional exhaustion, depersonalization, and lack of personal accomplishment.¹⁶ The MBI is used worldwide and has been validated in samples of health care workers, including primary care clinicians.^{17,18}

Respondents record how often they experience jobrelated feelings using a 7-point Likert scale ranging from "never" to "every day." Burnout is conceptualized as a continuous variable along a spectrum ranging from low to high experienced feelings, and not as a dichotomous condition that is either present or absent. Three scores are computed for each respondent, 1 for each aspect of burnout, and are not combined into a composite score. A high degree of burnout is one in which a respondent has high scores on the Emotional Exhaustion and Depersonalization subscales, and a low score on the Personal Accomplishment subscale.

rebates available from some insurers

Quality of Life

We assessed quality of life measures using the DASS-21, PSS, and RS-14, which are brief but validated research tools used worldwide. The DASS is a set of 3 scales designed to measure emotional states of depression, anxiety, and stress.¹⁹ It measures current state or change in state over time. The major development of the DASS was done with nonclinical samples, and it is well suited for use with nonclinical populations in research. We used a version consisting of 21 questions, 7 in each of the 3 scales. Respondents record how much a statement applies to them over the past week using a 4-point Likert scale ranging from "not at all" to "very much or most of the time." Higher scores indicate greater levels of that emotional state.

The PSS, designed for use in community samples, is a validated scale used widely to measure the percep-

tion of stress. It assesses how unpredictable, uncontrollable, and overloaded respondents experience their lives. ²⁰ We used the shorter, validated 10-item version. ²⁰ Respondents record how often they felt a certain way during the past month using a 5-point Likert scale ranging from "never" to "very often." As the PSS is not a diagnostic tool, there are no cutoff ranges for high and low levels. Comparisons can be made within a population sample, over time, and with national normative data. Higher scores indicate greater perceived stress.

The RS directly measures resilience, the ability to recover from adversity.²¹ It has been used in research with a variety of populations in a wide range of ages and socioeconomic groups. We used a validated 14-item version whereby respondents recorded to what extent they agreed or disagreed with statements using a 7-point Likert scale ranging from "strongly disagree" to "strongly agree." Total scores for this scale are computed, with higher scores indicating higher resilience.

Compassion

We assessed compassion using the SCBC—a brief, validated version of Sprecher and Fehr's Compassionate Love Scale, ²² a respected and reliable scale developed for use with the general public. Compassionate love is defined as an attitude toward others that is "focused on caring, concern, tenderness; and an orientation toward supporting, helping, and understanding others." The SCBC has 5 questions. Respondents record to what extent statements are true for them using a 7-point Likert scale ranging from "not at all true of me" to "very true of me." Higher scores indicate greater compassion.

Statistical Analysis

We conducted descriptive analysis before formal testing in this uncontrolled exploratory study to determine if a short course of mindfulness training would improve specific outcomes. The demographic and individual variables and study outcomes were described by way of frequencies (percents) and mean values. Mean and median tests were also performed. The study outcome data were analyzed with linear mixed effects models,²⁴ which estimate change in values while accounting for the nested structure of the repeated individual measures. Mixed effects models integrated all 4 surveys' data for all study participants while adjusting estimates for missing data points. The time dependencies were modeled with an AR(1) autoregressive error structure.

Table 2. Participants' Characteristics at Baseline (N = 30)

Characteristic	Total, No. (%) (N = 30)	Women, No. (%) (n = 18)	Men, No. (%) (n = 12)	<i>P</i> Value
Ethnicity, No. (%)				.21
Hispanic	1 (3)	0 (0)	1 (8)	
White	29 (97)	18 (100)	11 (92)	
Age				
Mean (SD), y	40.5 (10.1)	36.9 (7.2)	45.9 (11.6)	.02
Minimum	27	27	28	
Maximum	63	54	63	
Years in clinical practice				
Mean (SD)	9.8 (10.5)	6.7 (7.0)	14.3 (13.2)	.09
Minimum	0	0	0	
Maximum	33	25	33	
Profession, No. (%)				.84
Nurse practitioner	1 (3)	1 (6)	0 (0)	
Physician assistant	3 (10)	2 (10)	1 (8)	
Physician	26 (87)	15 (83)	11 (92)	
Specialty, No. (%)				.14
Family medicine	26 (87)	17 (94)	9 (75)	
Internal medicine	1 (3)	0 (0)	1 (8)	
Pediatrics	2 (7)	0 (0)	2 (17)	
Other	1 (3)	1 (6)	0 (0)	
Percentage of work time	in clinical practice	2		.50
50%	6 (20)	4 (22)	2 (17)	
51%-99%	19 (63)	10 (56)	9 (75)	
100%	5 (17)	4 (22)	1 (8)	
Percentage of work time (eg, teaching/research)		than clinical	practice	.18
None	8 (27)	7 (39)	1 (8)	
15%-49%	18 (60)	9 (50)	9 (75)	
≥50%	4 (13)	2 (11)	2 (17)	

Values for outcomes on the baseline survey were compared with those on the subsequent 3 surveys. This approach allowed us to estimate changes in the outcome measures during the postintervention period and ascertain whether the changes persisted in the 9-month follow-up period. All analyses were conducted with

SAS version 9.1 for Linux (SAS Institute Inc).²⁵

RESULTS

Participants

Of the 30 clinicians enrolled, all completed the base-line measures. One withdrew from the study. During follow-up, 28 (93%) of the participants gave responses for survey 2, and 23 (77%) gave responses for surveys 3 and 4. Participants who failed to complete the follow-up surveys did not differ in their baseline responses from those who complied with the study protocol. Table 2 describes demographic and other characteristics for the study sample.

Outcomes

Job Satisfaction

Figure 1 compares the mean MBI scores of our study participants at baseline (N = 30) with the means from the MBI normative sample (N = 11,067) on the 3 subscales. Our study participants scored high on 2 aspects of the burnout syndrome: emotional exhaustion (mean = 31.9, SD 9.6) and depersonalization (mean = 12.6, SD 6.7), indicating a high level of burnout; however, they also scored high on personal accomplishment (mean = 38.5, SD 5.2), indicating a high sense of personal accomplishment. A comparison of MBI means reveals that our participants appeared to score 1.1 SDs higher than the overall MBI normative sample on emotional exhaustion. Depersonalization scores were similar only to those of the teaching (K-12) subgroup and were significantly higher (by 0.6 SDs) than those of the overall normative sample. Our respondents scored 0.8 SDs higher on the Personal Accomplishment subscale than the overall normative sample, however, with scores comparable to those of the postsecondary education subgroup and others.

Table 3 and Figure 2 show scores for all of our outcome measures at baseline and specific times postintervention. On the MBI, respondents had significant decreases from baseline in emotional exhaustion scores on surveys 2, 3, and 4 (P = .046, P = .006, and P = .009, respectively). Depersonalization scores were

Table 2. Participants' Characteristics at Baseline (N = 30) (continued)

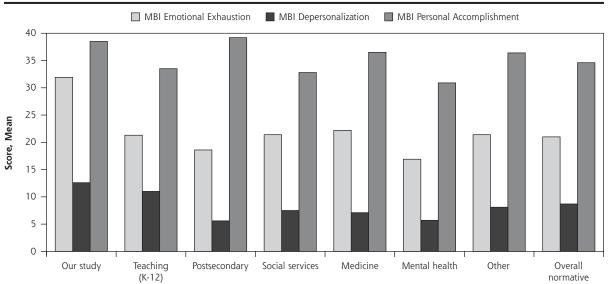
Characteristic	Total, No. (%) (N = 30)	Women, No. (%) (n = 18)	Men, No. (%) (n = 12)	<i>P</i> Value
Practice location, No. (%)				.51
Rural	2 (7)	1 (5)	1 (9)	
Suburban	7 (23)	3 (17)	4 (33)	
Urban	21 (70)	14 (78)	7 (58)	
Reasons for study participa	tion,ª No. (%)			
Health enhancement	27 (90)	17 (94)	10 (83)	.32
Disease management	3 (10)	2 (11)	1 (8)	.80
Spiritual growth	20 (67)	13 (72)	7 (58)	.43
Job satisfaction	21 (70)	13 (72)	8 (67)	.75
Curiosity	15 (50)	9 (50)	6 (50)	1.00
Mindfulness/meditation training or refresher	19 (63)	12 (67)	7 (58)	.64
Recommended	2 (7)	0 (0)	2 (17)	.07
Other	0 (0)	0 (0)	0 (0)	-
UW Mindfulness training in	the past, No.	. (%)		.23
Yes	2 (7)	2 (11)	0 (0)	
No	28 (93)	16 (89)	12 (100)	
Other meditation classes or retreats in past, No. (%)				
Yes	14 (47)	8 (44)	6 (50)	
No	16 (53)	10 (56)	6 (50)	
Current regular contemplat of any variety, No. (%)	ive/meditatior	n practice		.77
Yes	2 (7)	1 (6)	1 (8)	
No	28 (93)	17 (94)	11 (92)	

UW = University of Wisconsin.

Note: P values are for comparison of women vs men, and were calculated with the t test (for age and years in clinical practice) or the χ^2 test (for all other variables).

^a Multiple responses were allowed.





Notes: The MBI normative sample consists of the following occupational subgroups: teaching (K-12) subgroup is composed of 4,163 teachers of kindergarten through grade 12; postsecondary education subgroup is composed of 635 college and professional school educators; social services subgroup is composed of 1,538 social workers and child protective services workers; medicine subgroup is composed of 1,104 physicians and nurses; mental health subgroup is composed of 730 psychologists, psychotherapists, counselors, mental hospital staff, and psychiatrists; "other" subgroup is composed of 2,897 legal aid employees, attorneys, police officers, probation officers, ministers, librarians, and agency administrators.¹⁴

also significantly reduced on surveys 3 and 4 (P = .03 and P = .005, respectively). There was an increase in personal accomplishment scores on all follow-up surveys (all P < .001).

Quality of Life and Compassion

On the DASS-21, study participants displayed significant improvements in depression scores at all follow-up surveys ($P \le .001$), anxiety scores on surveys 2 and 4 (P = .022 and P = .006, respectively), and stress scores on surveys 3 and 4 (P = .007 and P = .002, respectively). On the PSS, study participants also had a significant reduction in perceived stress from baseline after the intervention on all 3 follow-up surveys (P = .001, P < .001 and P = .002, respectively). There was no significant change resilience or compassion, as assessed with the RS-14 and SCBC scores, over time.

DISCUSSION

Our findings suggest that an abbreviated mindfulness intervention may help ease professional burnout and support well-being for primary care clinicians.

After a modified mindfulness intervention (Table 1) that consisted of a nonresidential weekend immersion along with 2 short follow-up evening sessions, we found significant reductions in measures of burnout, depression, anxiety, and stress on all 3 follow-up surveys that are consistent with previous research findings. 12 It is noteworthy that these long-term benefits were obtained after a relatively short exposure to mindfulness training. That this effect was maintained over 9 months without formal intervention booster sessions suggests that even limited initial training may be sufficient in teaching fundamental mindfulness practices. We believe that these findings are the first to demonstrate significant long-term effects from an abbreviated mindfulness intervention. A randomized controlled trial is needed to confirm these promising results.

Particularly striking was the high level of emotional exhaustion and depersonalization at baseline among participants in this study. This finding is concerning given that burnout, mood disorder, and suicide are considerable occupational hazards for physicians^{26,27} that affect many aspects of patient care including associations with lower patient satisfaction, decreased

Table 3. Outcomes Scores at Each Survey With Comparison to Baseline (N = 30)

	Time Point ^a				Change, ^b	
Subscale (Possible Range)	Baseline (N = 30)	1 Day (n = 28)	8 Weeks (n = 23)	9 Months (n = 23)	Mean Difference (95% CI)	
MBI Emotional Exhaustion	31.9 (28.4-35.4)	28.9 (25.3-32.5)	26.4 (22.6-30.1)	26.0 (22.2-29.8)	−5.90 (−10.29 to −1.52)	
(0-54) ^c	-	[.046]	[.006]	[.009]		
MBI Depersonalization (0-30) ^c	12.6 (10.4-14.8)	11.2 (9.0-13.5)	10.3 (8.0-12.7)	9.1 (6.8-11.5)	-3.51 (-5.91 to -1.11)	
	-	[.07]	[.03]	[.005]		
MBI Personal Accomplishment	38.5 (36.8-40.3)	41.0 (39.2-42.8)	41.6 (39.7-43.5)	42.3 (40.4-44.2)	3.76 (1.70 to 5.82)	
(0-48) ^c	-	[<.001]	[<.001]	[<.001]		
DASS-21 Depression (0-21)	7.6 (5.7-9.5)	4.8 (2.9-6.8)	3.8 (1.8-5.8)	3.4 (1.3-5.5)	-4.16 (-6.56 to -1.77)	
	_	[<.001]	[<.001]	[.001]		
DASS-21 Anxiety (0-21)	4.4 (3.2-5.6)	2.9 (1.6-4.1)	2.8 (1.5-4.1)	1.9 (0.5-3.3)	-2.51 (-4.27 to -0.76)	
	-	[.02]	[.052]	[.006]		
DASS-21 Stress (0-21)	14.2 (11.8-16.6)	12.2 (9.7-14.7)	10.1 (7.5-12.7)	9.0 (6.3-11.7)	−5.20 (−8.47 to −1.92)	
	_	[.09]	[.007]	[.002]		
PSS (0-40)	19.0 (16.9-21.0)	16.0 (13.9-18.2)	14.1 (11.9-16.4)	14.7 (12.4-17.0)	-4.29 (-6.91 to -1.67)	
	_	[.001]	[<.001]	[.002]		
RS-14 (14-98)	79.9 (75.2-84.6)	82.0 (77.1-86.8)	83.2 (78.1-88.4)	81.4 (76.2-86.6)	1.51 (-4.79 to 7.81)	
	-	[.35]	[.26]	[.63]		
SCBC (5-35)	27.6 (25.9-29.3)	27.4 (25.6-29.1)	27.9 (26.1-29.6)	28.3 (26.5-30.1)	0.67 (-1.06 to 2.39)	
	_	[.59]	[.77]	[.44]		

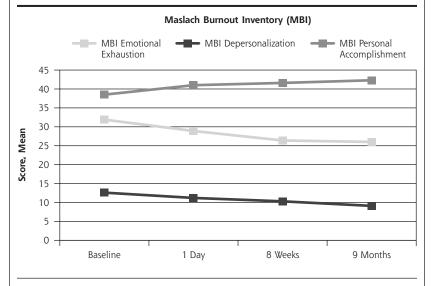
MBI = Maslach Burnout Inventory; DASS-21 = Depression Anxiety Stress Scales-21; PSS = Perceived Stress Scale; RS-14 = 14-item Resilience Scale; SCBC = Santa Clara Brief Compassion Scale.

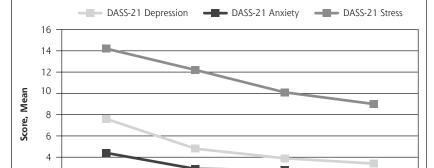
Notes: On the MBI, higher scores on the Emotional Exhaustion and Depersonalization subscales, and lower scores on the Personal Accomplishment subscale indicate greater burnout. On the DASS-21 subscales, higher scores indicate greater levels of that emotional state. On the PSS, higher scores indicate greater perceived stress. On the RS-14, higher scores indicating greater resilience. On the SCBC, higher scores indicate greater compassion. P values compare values at each time point with the baseline values.

 $^{^{}a}$ Values shown are mean score (95% CI) [P value]. P values were calculated with the linear mixed effects models and denote the significance of β coefficients. b Change from baseline to 9 months.

^c Based on a normative sample of medical professionals, the cutoff points for a high range of experienced burnout is a score of greater than 26 on the Emotional Exhaustion subscale, a score of greater than 9 on the Depersonalization subscale, and a score of less than 34 on the Personal Accomplishment subscale.

Figure 2. Means for the outcome measures assessed at baseline and postintervention (N = 30 at baseline).





1 Day

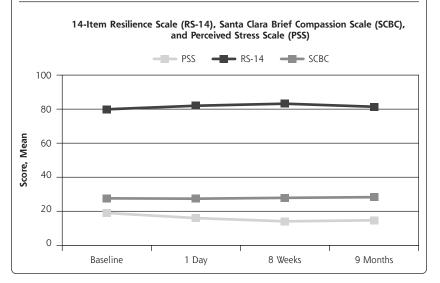
2

Baseline

Depression Anxiety Stress Scales-21 (DASS-21)

8 Weeks

9 Months



treatment adherence, 3,6 and disrupted continuity of care due to physician attrition and early retirement. 28 Additionally, burnout negatively affects quality of health care delivery in that physicians self-report increased medical errors, lower empathy, and decreased job dissatisfaction. 3,6 Conversely, increased emotional awareness is associated with less burnout, higher work satisfaction, and higher patient satisfaction. 29

Although the DASS-21 measures improved significantly after the mindfulness training, these scores were within the normal range at baseline and did not suggest a need for clinical intervention. Nonetheless, the absence of disease—in this case anxiety, depression, and stress—does not suggest the presence of health and well-being.30 Although preliminary research has been encouraging, the full importance and impact of how happy, healthy clinicians influence patient care outcomes has yet to be fully understood.31,32

Changes in the measures of compassion and resilience were not statistically significant, but resilience scores trended toward improvement. Lack of change in the SCBC scores may also be attributed to ceiling effects in that respondents already had high compassion scores at baseline.

Limitations of this study include the lack of a control group and the small sample size. Statistical significance should be viewed cautiously because of the multiple comparisons and exploratory nature of the study. In particular, the lack of a control group makes it challenging to know whether improvements were due to the mindfulness intervention or related to normalizing trends over time. Generalizability is limited as study participants were self-selected, may have enrolled because of

increased symptoms of burnout and stress, and may be those who find meditation more appealing than do their peers. Further, although there has been debate regarding the extent to which results of various mindfulness interventions are influenced by group effect vs the actual practice of mindfulness, 33 the message of "caring for colleagues" that the investigators conveyed throughout this study and the role of "peer interaction and support" are considered inherent aspects of mindfulness teaching and practice. 34

Within medical culture, including education, little emphasis has been placed on clinician well-being, and few institutions recognize the impact of burnout on patient care and institutional expenses. Considerable evidence suggests that burnout negatively affects quality of care with profound personal implications, including suicidal ideation. Furthermore, physician attrition due to burnout is both disruptive to continuity of patient care and costly to health care organizations.³⁵ There is a paucity of data and few programs that actively address clinician burnout as it relates to personal wellness and quality of care. Our findings suggest this intervention is a relatively low cost, collegial, time-efficient way to improve well-being and manage burnout symptoms among primary care clinicians, which has implications for patient care. Nonetheless, additional research, including a randomized controlled trial, is needed to confirm these and previous findings. 12-14 Understanding the complex interactions among physician burnout, patient care outcomes, clinician retention, and institutional costs will help health care organizations develop programs that improve work satisfaction, quality of life, and patient care within this demanding profession.

To read or post commentaries in response to this article, see it online at http://www.annfammed.org/content/11/5/412.

Key words: Burnout; mindfulness; job satisfaction; clinicians; physicians; stress; compassion; anxiety; depression; primary care

Submitted July 12, 2012; submitted, revised, November 29, 2012; accepted December 27, 2012.

Funding support: Two grants from the Mental Insight Foundation and a gift from the Mai Family Foundation provided support for this project.

Disclaimer: The funding organizations had no other role in the study.

Acknowledgments: We gratefully acknowledge the Mental Insight Foundation and a gift from the Mai Family Foundation for providing support for this project. We also thank the UW Health Mindfulness Program staff for planning and conducting the intervention.

References

 Shanafelt TD, Boone S, Tan L, et al. Burnout and satisfaction with work-life balance among US physicians relative to the general US population. Arch Intern Med. 2012;172(18):1377-1385.

- McCray LW, Cronholm PF, Bogner HR, Gallo JJ, Neill RA. Resident physician burnout: is there hope? Fam Med. 2008;40(9):626-632.
- 3. Wallace JE, Lemaire JB, Ghali WA. Physician wellness: a missing quality indicator. *Lancet*. 2009;374(9702):1714-1721.
- 4. Shanafelt T, Dyrbye L. Oncologist burnout: causes, consequences, and responses. *J Clin Oncol*. 2012;30(11):1235-1241.
- Mann S. Association of American Medical Colleges. Addressing the physician shortage under reform. April 2011. https://www.aamc. org/newsroom/reporter/april11/184178/addressing_the_physician_ shortage_under_reform.html. Accessed Nov 25, 2012.
- Dyrbye LN, Shanafelt TD. Physician burnout: a potential threat to successful health care reform. JAMA. 2011;305(19):2009-2010.
- Dyrbye LN, Thomas MR, Massie FS, et al. Burnout and suicidal ideation among U.S. medical students. Ann Intern Med. 2008;149(5): 334-341.
- 8. Baron RJ. What's keeping us so busy in primary care? A snapshot from one practice. N Engl J Med. 2010;362(17):1632-1636.
- Bell RB, Davison M, Sefcik D. A first survey. Measuring burnout in emergency medicine physician assistants. *JAAPA*. 2002;15(3):40-42, 45-48, 51-52 passim.
- McKinlay JB, Marceau L. New wine in an old bottle: does alienation provide an explanation of the origins of physician discontent? *Int* J Health Serv. 2011;41(2):301-335.
- 11. Ludwig DS, Kabat-Zinn J. Mindfulness in medicine. *JAMA*. 2008; 300(11):1350-1352.
- Krasner MS, Epstein RM, Beckman H, et al. Association of an educational program in mindful communication with burnout, empathy, and attitudes among primary care physicians. *JAMA*. 2009;302 (12):1284-1293.
- Galantino ML, Baime M, Maguire M, et al. Association of psychological and physiological measures of stress in health-care professionals during an 8-week mindfulness meditation program: mindfulness in practice. Stress Health. 2005;21(4):255-261.
- 14. Shapiro SL, Astin JA, Bishop SR, et al. Mindfulness-based stress reduction for health care professionals: results from a randomized trial. *Int J Stress Manag.* 2005;12(2):164-176.
- Integrative Medicine Program, Department of Family Medicine, University of Wisconsin School of Medicine and Public Health. Mindfulness in Medicine. http://www.fammed.wisc.edu/mindfulness. Accessed Nov 25, 2012.
- Maslach C, Jackson SE. Maslach Burnout Inventory-Human Services Survey (MBI-HSS). In: Maslach C, Jackson SE, Leiter MP, eds. MBI Manual. 3rd ed. Mountain View, CA: CPP, Inc; 1996.
- 17. Maslach C, Jackson S, Leiter M. Maslach Burnout Inventory. In: Zalaquett C, Wood R, eds. *Evaluating Stress: A Book of Resources*. 3rd ed. Lanham, MD: Scarecrow Press; 1998:191-218.
- Rafferty JP, Lemkau JP, Purdy RR, Rudisill JR. Validity of the Maslach Burnout Inventory for family practice physicians. J Clin Psychol. 1986;42(3):488-492.
- Lovibond SH, Lovibond PF. Manual for the Depression Anxiety Stress Scales. 2nd ed. Sydney, Australia: Psychology Foundation; 1995.
- Cohen S, Williamson G. Perceived stress in a probability sample of the United States. In: Spacapan S, Oskamp S, eds. The Social Psychology of Health: The Claremont Symposium on Applied Social Psychology. Newbury Park, CA: Sage Publications; 1988:31-67.
- 21. Wagnild G. The Resilience Scale User's Guide for the US English Version of the Resilience Scale and the 14-Item Resilience Scale (RS-14). Worden, MT: The Resilience Center; 2009.
- Hwang JY, Plante T, Lackey K. The development of the Santa Clara Brief Compassion Scale: an abbreviation of Sprecher and Fehr's Compassionate Love Scale. Pastoral Psychol. 2008;56(4):421-428.
- 23. Sprecher S, Fehr B. Compassionate love for close others and humanity. *J Soc Pers Relat.* 2005;22(5):629-651.

- Burton P, Gurrin L, Sly P. Extending the simple linear regression model to account for correlated responses: an introduction to generalized estimating equations and multi-level mixed modelling. Stat Med. 1998;17(11):1261-1291.
- 25. SAS Institute Inc. SAS Component Language 9.1: Reference. Cary, NC: SAS Institute, Inc; 2002.
- Center C, Davis M, Detre T, et al. Confronting depression and suicide in physicians: a consensus statement. *JAMA*. 2003;289(23): 3161-3166
- 27. Devi S. Doctors in distress. Lancet. 2011;377(9764):454-455.
- Zhang Y, Feng X. The relationship between job satisfaction, burnout, and turnover intention among physicians from urban stateowned medical institutions in Hubei, China: a cross-sectional study. BMC Health Serv Res. 2011;11:235.
- 29. Weng HC, Hung CM, Liu YT, et al. Associations between emotional intelligence and doctor burnout, job satisfaction and patient satisfaction. *Med Educ*. 2011;45(8):835-842.

- World Health Organization. What is the WHO definition of health? http://www.who.int/suggestions/faq/en/index.html. Accessed Nov 25, 2012.
- 31. Rakel DP, Hoeft TJ, Barrett BP, Chewning BA, Craig BM, Niu M. Practitioner empathy and the duration of the common cold. Fam Med. 2009;41(7):494-501.
- 32. Frank E, Breyan J, Elon L. Physician disclosure of healthy personal behaviors improves credibility and ability to motivate. *Arch Fam Med.* 2000;9(3):287-290.
- 33. MacCoon DG, Imel ZE, Rosenkranz MA, et al. The validation of an active control intervention for Mindfulness Based Stress Reduction (MBSR). Behav Res Ther. 2012;50(1):3-12.
- 34. Beckman HB, Wendland M, Mooney C, et al. The impact of a program in mindful communication on primary care physicians. *Acad Med.* 2012;87(6):815-819.
- 35. Scott K. Physician retention plans help reduce costs and optimize revenues. *Healthc Financ Manage*. 1998;52(1):75-77.









NAPCRG Conference Summaries Available

The NAPCRG website is now a resource for researchers and clinicians looking for summaries of conference sessions and workshops. Many sessions from this year's PBRN Conference and the 2012 Annual Meeting are now available at www.napcrg.org.

Find a special web page devoted to the topic of evaluating practice transformation with content from the 2012 Annual Meeting. There are video clips of interviews with presenters and summaries of sessions.

Also, an open forum to discuss evaluating practice transformation is available with the opportunity to comment and share with colleagues. Post new information, provide your experiences, and share resources with fellow researchers.

Click on the conference web page for the summaries and resources.